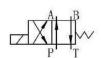


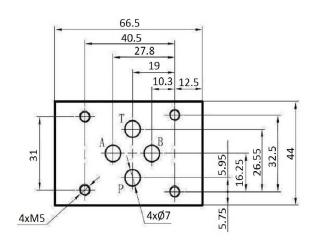
Solenoid valves
Solenoid valve NG6

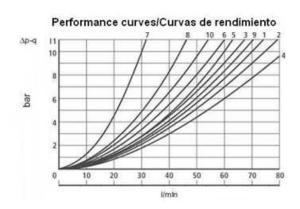
## Solenoid valve NG6 - Spool no51A

Page: 1/1









Spool /	Flow path/Trayectoria fluje					
Corredera	P-A	P-B	A-T	B-T		
1	3	3	1	1		
2	6	6	9	9		
3	2	4	2	2		
6	1	1	2	1		
3A	150	.4	2	950		
41A	3	3	*	(46)		
51A	1	1	3	1		

**Electric Connectors** with LED **4 Screw Set Included** M5x45

Operating Pressure · A, B, P: 315 bar · T: 160 bar

Part nº	Size	Voltage (V)	Max. flow (I/min)	Max. Press. (bar)	f (Hz)
KVNG6-51A-12CC H	NG-6	12 VDC	60	315	
KVNG6-51A-24CC H	NG-6	24 VDC	60	315	
KVNG6-51A-110CA H	NG-6	110 VAC	60	315	50
KVNG6-51A-220CA H	NG-6	220 VAC	60	315	50

<sup>\*\*\*</sup> Review attached PDF\*\*\*